

EV

ELECTRICAL VEHICLE LAMINATION PRESSES

3,100 kN 350 US Tons Capacity




PRODUCT OVERVIEW

Designed specifically for the demands of the Lamination / EV market, the Minster Electrical Vehicle Lamination press achieves superior part quality, longer tool life and increased operational efficiency.



- 1 Ultra low deflection die space both bed and slide reinforced for longer tool life.
- Hydrostatic/hydrodynamic slide guiding for excellent accuracies to accommodate the tighter punch-to-die clearances. Providing superior resistance to off-center loading.



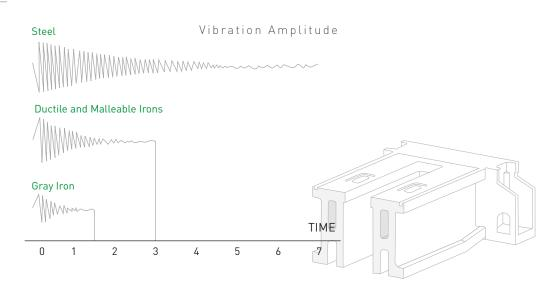
- Extremely wide bed to accommodate longer dies of the EV market. Superior deflection characteristics allows for flexibility to also run narrower right to left dies.
- Industry leading push/pull feed solution can feed material as thin as .20 mm. Also featuring most advanced diagnostics and die control system including servo stack rotation.
- Stiffer uprights and stronger crown to minimize deflections and improve part integrity.
- State-of-the-art FieldHawk monitoring system
 —real time feedback from gib pressures and
 vibration levels.

STANDARD FEATURES

Massive Frame Construction

Four-piece, pre-loaded frame utilizing high tensile cast iron in critical areas for the ultimate in vibration and noise dampening. The ultra-low deflection cast bed includes two double walls which reduce front-to-back deflections.

Iron has 2.5 to 4.5 times the dampening capability of steel. Therefore, the EV utilizes castings in all of its beds, slides and uprights to dampen vibration and noise created in high vibration and snap-thru applications.



Lower Deflection & Longer Bed

Nidec Minster's EV has been designed with extremely low deflection providing the ability to run tighter punch-to-die clearance and thin materials while maintaining part quality and achieving a longer die life.

Bed Deflection Evolution

PRESS MODEL	BED DEFLECTION
PM3-300-2135	0.080 mm/m
PM4-350-3050	0.067 mm/m
EV-350-3700	0.050 mm/m

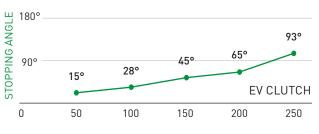


Hydraulic Clutch and Brake Unit

Minster's combination hydraulic clutch and brake produces the maximum torque possible, providing for faster starting and stopping. A patented segmented drive disc design provides safe and reliable operation, variable clutch torque and easy maintenance.

Segmented friction material allows for easy replacement without removal of the clutch and brake discs. In addition, Minster's clutch and brake unit requires no adjustment, resulting in less downtime and higher production rates.

Stopping Angle vs SPM ~ EV-350 with 1.18" (30 mm) Stroke

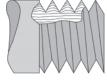


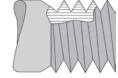
STROKES PER MINUTE SPM

The Minster combination hydraulic clutch and brake provides the ability to single stroke at high rates while simultaneously providing unparalleled stopping time ability that is critical for high speed and in-die sensing applications.

Large Tie Rods

All Minster EV presses have large tie rod nuts with rolled threads. Rolled threads are capable of handling up to three times the load of standard cut threads. This added capability is essential in the event of an overload situation.





Rolled Threads

Cut Threads

Eight-Point Hydrostatic/ Hydrodynamic Gibbing For Precision Slide Guiding

The EV slide guiding system incorporates both hydrostatic and hydrodynamic bearing technology. This combination of technologies provides:

- Greater resistance to off-center loading than either standard oil film or roller bearing guided gibs.
- Extreme overload capacity for shock loading.
- Centering of slide in a static condition.

Hydrodynamic Drive Bearings

Advantages of Hydrodynamic Bearings:

- Indefinitely long life with full film lubrication.
- · High load capacity.
- Load capacity and stiffness increase w/speed.
- Extreme overload capacity for shock load.
- · High vibration dampening.
- Replacement involves only limited disassembly.

Roller Bearing Weaknesses:

- Statistically predictable limited life.
- Shock load capacity no greater than static load capacity.
- Severe overloads produce brinelling.
- Replacement involves extreme disassembly.

STANDARD FEATURES

Hydrostatic Gib Monitoring

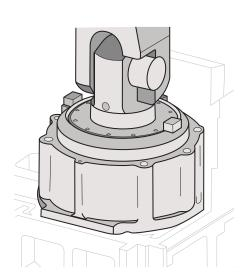
This system will top stop the press if the gibs' clearance is closed-in due to a set up problem or other issue. The hydrostatic gib monitoring system is comprised of 12 pressure transducers positioned in the lubrication circuit to sense the gib clearance on both the main and auxiliary gibs.

Reverse Load Rating

The combination of the EV's hydrodynamic drive bearings, forged eccentric shaft, heavy ductile connections, full wrist pins, and slide adjustment screws with hydraulic locked buttress threads, provide the EV with a reverse load rating 2 to 4 times that of standard presses. This high rating minimizes punch penetration and provides increased capability for blanking and piercing applications.

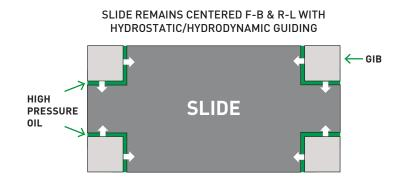
Full Wrist Pins

Full wrist pins, supplied with highpressure oil, provide superior snap-thru ratings with reduced wear and deflection. The high tensile stiffness of this design results in improved bottom-dead-center repeatability along with reduced die punch penetration which are critical during high tensile blanking operations. In a snapthru condition, a wrist pin is subjected to pure shear forces while the connection is only subjected to simple tension forces. Comparatively, when a ball and socket design is subjected to snap-thru, in addition to the shear and tension forces, the ball bushing and retainer are also subjected to bending moments which create a more severe stress situation.



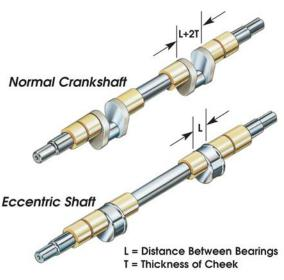
The Basics of Hydrostatic / Hydrodynamic Technology


Twelve separate hydrostatic pads are machined into the extra-wide gib surfaces of the EV. When an off-center force attempts to tip the slide, the oil pressures at these pads change independently to offset the force and maintain exceptional slide parallelism.



Eccentric Shaft

Minster's one-piece forged eccentric crankshaft is precision ground, holding high throw-to-throw accuracies that provide superior dynamic parallelism and increased die life in close tolerance dies. Eccentric shafts provide more accuracy and higher rigidity than eccentric gears or crankshafts, and they have approximately 33% more load bearing area and less deflection than a standard crankshaft. This design significantly increases the press's ability to handle snap-thru forces as compared to a crankshaft or eccentric gear design.





Flywheel Drive Arrangement For Maximum Efficiency

Minster EV Series presses are flywheel type presses running at higher speeds for punching and blanking operations on ultra thin lamination materials.

The clutch and brake unit is mounted on the eccentric shaft and the flywheel rotates on anti-friction bearings.

STANDARD FEATURES

Quick Access Feature

- Allows user to raise the slide 3"
 (75mm) providing quick and easy
 access to thread material, inspect the
 die or release material.
- Eliminates need for hydraulic tie rod nuts.
- After use, mechanical stops ensure
 the slide is returned to the exact
 shutheight position and parallelism
 that it maintained prior to use. This
 is not possible with a screw-type
 mechanism.
- Allows the user to select a press with a minimum stroke length for the application without sacrificing the operator's ability to inspect or change tooling.
- The pressurized quick lift chamber provides a pre-load exceeding the press tonnage.

Drive Motor

The EV variable frequency main drive motor is totally enclosed, fan cooled, variable speed and provides proven durability and increased torque response to offer these benefits:

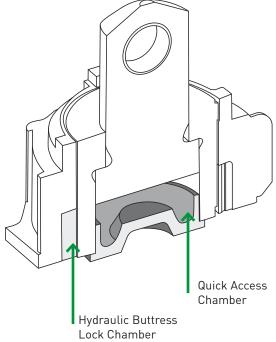
- The latest in press drive technology with Auto-Tune set-up.
- Simplified control unit for easy troubleshooting.
- Interchangeable controller.
- Belt pull will not affect internal motor bearings.

Monitored Lubrication With Variable Frequency Regulation

All main and connection bearings have full film lubrication with pressurized oil supplied to each bearing from within the crankshaft. This system is designed to stop the press in the event of reduced oil pressure, thereby preventing damage to the machine. A variable speed lube pump motor with pressure transducer feedback maintains constant oil pressure through plant ambient and press temperature variations. The consistent oil film gives the ultimate dynamic bearing stiffness and longevity resulting in better bottom-dead-center repeatability and longer die life.



compression of the nut diameter with high pressure oil. This reduces vibrations resulting from snap-thru forces during blanking, improves die life, and eliminates the possibility of the slide adjustment "creeping" under load.



Motorized Slide Adjustment

The slide adjustment on the EV is driven by a hydraulic motor connected to hardened worm shafts with zero backlash couplings and is supported on anti-friction bearings. The adjustment mechanism includes a shock mounted electronic encoder to display and adjust shutheight on the press console.



Lube motor pump assembly mounted in right hand rear press bed leg.



Hydraulic motor pump assembly mounted in left hand rear press bed leg.

Electrical Standard Features

- Control pedestal located on feed side
- Pedestal-mounted control station
- Pedestal-mounted run station
- Press stop control buttons mounted on each upright
- Two press top stop control buttons (One each on front and rear)
- 16-pole programmable limit switch
- Non-reversing drive motor starter
- Setup station on uprights, sliding pendant, or on rolling t-stand.

Flywheel Brake

The flywheel brake design on the Minster EV gives the operator the ability to quickly slow the flywheel to a pre-set speed. The combination of an increased brake contact area, reduced surface contact pressure, and increased usable lining thickness provides 7 to 10 times the life of a normal brake lining.

Isolation Press Mounts

Spring-type isolation press mounts with viscous dampening and leveling capabilities are included.

STANDARD FEATURES

Production Management Control (PMC)

Incorporates all press functions including:

- Full machine diagnostics detailing all press and feed line faults.
- Multiple selectable languages.
- Open architecture which allows for greater convenience in planning and maintenance.
- PLC and color touch screen technology; all press and feed line functions can be monitored for efficient diagnosis of production line faults.

Available popular options include: die protection, load monitoring as well as automatic shutheight and counterbalance controls.

Available in Allen Bradley, Siemens, or Mitsubishi.

FieldHawk - Industry 4.0

FieldHawk is a cloud-based mobile application designed to communicate with your NP&A stamping press lines from your iOS or Android mobile devices. Cloud-based, secured communications allows all authorized users to check machinery status from anywhere you can get phone service and/or an internet connection, thus reducing downtime.





OPTIONAL FEATURES

Dynamic Balancing

The optional Dynamic Balancing system on the EV press greatly reduces the effect of the slide inertia forces caused by running at high speeds. This reciprocating balancer helps maintain precise slide bottom-dead-center repeatability resulting in less die wear and greater part accuracy. It also allows the press to run at higher speeds and reduces press vibration.

Automatic Shutheight Adjustment

Will automatically set the shutheight to the predetermined tool storage value, reducing setup time. Manual shutheight adjustment can still be achieved via the operator's input on the control.

Adjust-In-Motion (AIM)

- Allows micro-adjustment while running.
- Accurate change feedback.
- Helps maintain bottom-deadcenter repeatability.

Load Monitoring

Die Protection

Coil Line Interconnects

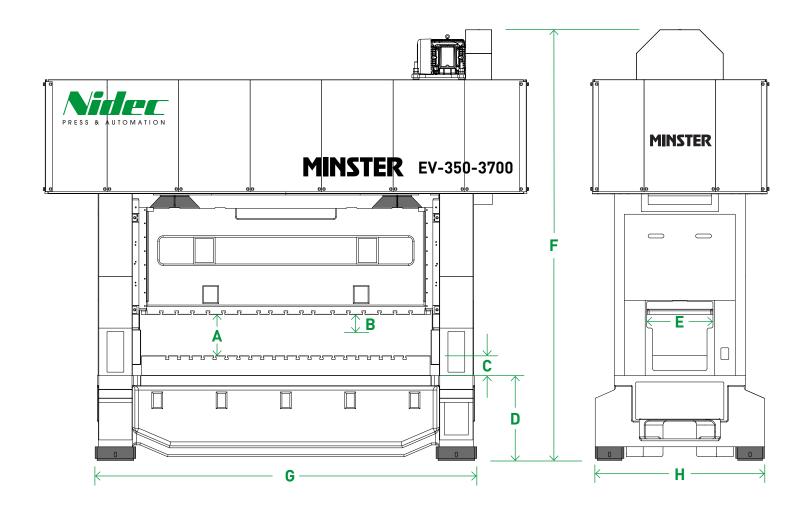
Additional Part Blow-Off Valve

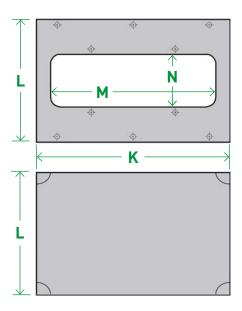
Die Area Guarding

Die Clamping



SPECIFICATIONS & DIMENSIONS





		Flywheel Drive 3,100 kN @ 1,6mm 350 @ 0.06 in off bottom	
	Drive Type		
	Tons Capacity		
		STROKE	MAXIMUM SPEED*
	Slide Stroke vs. Speed * Maximum speed applies to balanced configuration. Contact Nidec Minster for speeds of non-balanced design.	30 mm 1.18 in	350 spm
		35 mm 1.38 in	350 spm
		40 mm 1.57 in	325 spm
	Quick Access Slide Travel	75 mm ~ 2.95 in	
E	Upright Opening	700 mm ~ 27.6 in	
KxL	Area of Bolster and Slide (R-L x F-B)	3,700 x 1,205 mm 145.7 x 47.4 in	
MxN	Opening in Bolster (R-L x F-B)	3,275 x 470 mm 129 x 18.5 in 3,467 x 483 mm 136.5 x 19.0 in 32 In. Tons @ 75 spm	
	Opening in Bed (R-L x F-B)		
	Flywheel Energy		
	Max. Upper Die Weight		3,400 kg ~ 7,500 lbs
	Main Bearing Diameter		216 mm ~ 8.5 in
A	Shutheight Range on Bed (S.D.A.U.)	600 mm ~ 23.62 in	
В	Shutheight Adjustment	100 mm ~ 3.94 in	
С	Bolster Thickness (Customer Specified)	250 - 350 mm 9.84 - 13.78 in	
D	Floor to Top of Bed (with Mounts)	1,308 mm ~ 51.5 in	
F	Overall Height (with Mounts)	5,842 mm ~ 230 in	
G	Floor Space (R-L)	4,902 mm ~ 193 in	
Н	Floor Space (F-B)	2,605 mm ~ 102.6 in	
	Approximate Weight/Balanced		88,450 kg/100,000kg 195,000 lbs/220,000 lbs

EV TOTAL SYSTEM SOLUTION

A TOTAL SYSTEM SOLUTION: MINSTER EV PRESS + VAMCO EV AUTOMATION

The world's fastest feeding system for thin laminations. Nidec Press & Automation has taken the power and technology of Minster presses and Vamco automation to offer a total system solution for EV laminations. NP&A branded press line components offer full OEM integration prior to installation, increasing operator ease of use, system integration uptime/value and reduction of required space.

REEL
STRAIGHTENER
LOOP CONTROL
PUSH/PULL FEEDS
PRESS
DIE & STACK HEIGHT CONTROL
STACK ROTATION
SCRAP CUTTER





One Brand: A World of Resources

Nidec Press & Automation is the full service pressroom provider of choice for businesses in more than 90 countries and on six continents. Comprised of leading press room product brands, we ensure a complete offering of machinery, services and technology to meet your exact needs, enabling you to rely on one source.

Discover the freedom to achieve, to maximize and to drive your operation to exceed your goals. At Nidec Press & Automation, your success is the core of our focus and how we design our solutions to meet the rigid needs of the metal forming industry.

Choosing to work with us means you gain a constant resource with a global footprint, the brightest minds behind our solutions, and backed by regionally based OEM support ready to work as a natural extension of your team.

Our promise to you is simple: We're with you whenever and wherever business takes you.



MACHINERY

Turn Key Systems Individual Components System/Tech Upgrades Industry 4.0 Software Upgrades Integrated Controls

METAL FORMING PRESS APPLICATIONS

Mechanical
Servo
Transfer
High-Speed & Electrical
Electrical Vehicle (EV)
Lamination
Container Cupping
Container End-Conversion
Container Shell
Gap/D-Frame

AUTOMATION

Press Tending / Robotics Integrated Transfers High Speed Servo Feeds High Speed Gripper Feeds Heavy-Duty Coil Lines

GLOBAL SERVICE NETWORK

Field Service
Remanufacturing
Spare Parts
Technical Service
Training
Planned Maintenance
Inspection & Audit
Relocation
Upgrade Services
Engineering Services



One Brand: A World of Resources

A single source solution that will help you find the efficiencies you want — all from the products, services and technology of Nidec Press & Automation.